## Claudia looping 2700K, 3000K & 4000K

## PRODUCTS

## Product description:

Technical data:

Outside dimensions:

Color Rendering Index:

Cutout size:

Height:

Watt:

Current:

Luminous flux:

Dimmable:

Beam angle:

Adjustable:

Protection:

Through-wiring:

Material:

Approvals:

SDCM:

- Claudia is an adjustable LED mini-downlight, that is approved for installation directly in insulation and flammable material.
- Screwless cable relief and wire mount in terminal box, ensures a quick and easy assembly with minimal use of tools.
- Claudia is specially designed for constructions with minimal installation height. This makes Claudia ideal for mounting in a false ceiling with minimal space. Claudia is also ideal for upgrading existing installations with Ø56 mm cutout.

Ø56 mm

Ø65 mm

15 mm

350 mA 3,2W

Yes

45°

30°

<2

Class III, IP44

Plast/Aluminum

Yes (2x1.5 mm<sup>2</sup>)

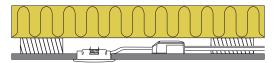
LVD, EMC, RoHS, CE

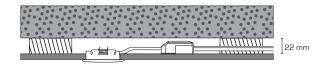
Ra95

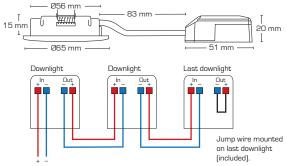
250lm/270lm/290lm

Ra95 (IP44







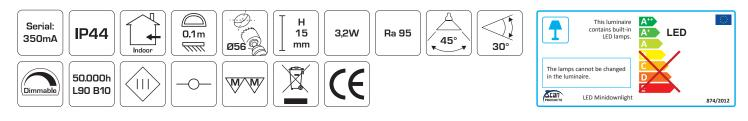


## Power supply:

Constant current **350mA**. Note that the power supply **must be** constant current (350mA) and **not** 12V AC/DC.

Use Scan Products driver, art.no.: 12401/12402/12403/12404.

ltem no.:	EAN no:	Outside dimensions:	Lumen:	Kelvin:	Color:
12261	5713080122610	Ø65 mm	250 lumen	2700K	Matt white
12262	5713080122627	Ø65 mm	250 lumen	2700K	Brushed aluminum
12263	5713080122634	Ø65 mm	270 lumen	3000K	Matt white
12264	5713080122641	Ø65 mm	270 lumen	3000K	Brushed aluminum
12265	5713080122658	Ø65 mm	290 lumen	4000K	Matt white



We refer to our website www.scan-products.com regarding: products, documentation, approvals, dimmer overview, etc. All rights belong to Scan Products D T ApS.